Deltek Acumen Risk & 360

Reduce risk, mitigate impacts and improve project success by leveraging risk modeling, analysis, reporting, and acceleration.

Improving schedule quality and risk management helps deliver projects on schedule and on budget. Monte Carlo simulation can identify and help mitigate schedule and cost risk and improve outcomes. With Acumen Risk, you can risk adjust schedules to model impacts, collaboratively reduce exposure and improve completion confidence. Acumen 360 helps generate reliable schedule scenarios to identify acceleration opportunities and help select the best path to optimized project completion.

- Understand project risk Acumen Risk helps determine the impact of schedule delays on project cost estimates by modeling schedule and cost risk linkages.
- Identify and mitigate risks Acumen Risk uses qualitative risk analysis to identify risks and help evaluate mitigation plans to determine the ROI of each step.
- Accelerate projects Acumen 360 identifies acceleration opportunities within a project to help make smart decisions on the best path forward.

Leverage Acumen Risk to model project risk

- Use Risk Advisor to recommend uncertainty settings, import estimates, or adjust duration uncertainty sliders
- Leverage the Risk Register to map risks to activities and see their impact on the schedule
- Map risk events with serial or parallel impacts to activities to best fit project

	Mesadion Araysi	S3 // Rak	ete Risk Dut Vent Pa	Acceleration Nange nes	4	Balildoor Balid centrio -	rd Forensics	Conte	1 Dove	Q	Fields	Copy to					
Activity Fisk Vew- Advise" Activities of Activities of scription Remaining	Araysis	Event 8 Risk Regis	ivent Pa Icc	Nange neis	Duri Dirg	8.04	Uncertainty Risk Matto	Create	1 Dove	Print A	treset	Copy to Publi					
Scription Remaining	Araysis	Event 8 Risk Regis	ivent Pa Icc	lange neis J	Run Risk Vraysis + Si Analys	Bulid cenario • IS	Uncertainty Risk Matio	Create Estim	ate • P	Print 1 Ineview - 1	Acresoft C	Copy to Publi					
		Risk Regis	le:		Analys	15	Templates	0.52.5									
	. 🛛 0	Duration Uncert							100003		Import / Pu	bibh					
	. 🛛 0	Duration Uncert						154	k Register								
	1 1 10 11			terra 1 (TTT)	5	cit co	c. Rem. Start										
			ing 5	whe LTT		18	ta Methan Julin		drag a colum	nn header h	ere to group	by that column					
		- 84		Ŧ					Risk					Current			Mitte
		2-100							Enabled	Absolute.	. Mapped	10	Type Name	Shape Probability	Schedule	Cost	Score Enab
								т		E							
		2 000							10	13	13				Very High	Very High	25
	od 🔲 P	A statement		R 🖬	100%		20								High	High	16
		A DOMESTIC															25
																	10
																	16
		D .C.															9
																	6
																	10
																	12
					10076			11									20
		100 0000		-	1000	-											12
		Concernence of the		-				- 11									20
								- 10				R17					25
								- 11	63			R38			Very High	Very High	20
									83			R40	P Risk of review of safety report result	L E Low	Medium	Medium	6
ternal Pre-Comms B	ca 🛄 🕻			S 🖷	100%		8 14w	*	10			R41	P Risk of delay in approvals of visas	E High	Low	Very High	20
								•	1	10		R42	P Risk of inability to hire craft to main	- E Very High	High	Very High	25
								0				R44	Risk of Governmental agency direct		Medium	Low	15
fon Uncertainty Cost Uncerta	inty Cost	Resource As	ionments	Risk Even	S Control	Account	ts / Work Packages			10					Very High	High	10
			-														
		Parallel	Min Proba.	. Max Pn	oba Min S	Duraș	Most Likel Max C		8			R13	Mew Event	Negligible	Negligible	Negligible	
		1															
		2	255		50% 25%	15d 80d	19d 90d										
	e Usertainty Contractors	Anotación 2016 0 Interactión 401 0 Anotación de la construcción 0 0 Marcia 0 0 0 Marcia 0 0 0 0 Marcia 0 0 0 0 0 Marcia 0	Notacian 2266 Image: Margine and	00000 <t< td=""><td>00000 0000 0000 000000 000000 000000 000000 000000 000000 000000 000000 0000000 0000000 0000000 0000000 0000000 0000000 0000000 0000000 0000000 00000000 000000000000 00000000000 00000</td><td>Notice 1210 1</td><td>Notation 2 Set (b) 0</td><td>Norme 2010 0<</td><td>Notice 2 (b) 0</td><td>Norme All All<!--</td--><td>Norme All All<!--</td--><td>Norme All All<!--</td--><td>Norme A B<td>Norme April <th< td=""><td>Norme 41 I</td></th<></td></td></td></td></td></t<> <td>Norme All All Norma <th< td=""><td>Name All All</td></th<></td>	00000 0000 0000 000000 000000 000000 000000 000000 000000 000000 000000 0000000 0000000 0000000 0000000 0000000 0000000 0000000 0000000 0000000 00000000 000000000000 00000000000 00000	Notice 1210 1	Notation 2 Set (b) 0	Norme 2010 0<	Notice 2 (b) 0	Norme All </td <td>Norme All All<!--</td--><td>Norme All All<!--</td--><td>Norme A B<td>Norme April <th< td=""><td>Norme 41 I</td></th<></td></td></td></td>	Norme All </td <td>Norme All All<!--</td--><td>Norme A B<td>Norme April <th< td=""><td>Norme 41 I</td></th<></td></td></td>	Norme All </td <td>Norme A B<td>Norme April <th< td=""><td>Norme 41 I</td></th<></td></td>	Norme A B <td>Norme April <th< td=""><td>Norme 41 I</td></th<></td>	Norme April <th< td=""><td>Norme 41 I</td></th<>	Norme 41 I	Norme All All Norma <th< td=""><td>Name All All</td></th<>	Name All

Lieft Right Panel - Panel - Views Eddo	Add Delete Activity Activity-	y Risk Adviser ⁷⁰ Risk Analysis - Rities 6	Rafresh Build Overlays Scenario - Anslysis 16	inty Risk Create C Matrix Estimate	- Preview - Excel® -	Copy to Cipboard	
rojects	« Activities					Risk Sensitivity ^{rs}	
itial Plan Scenario	Id	Description	n Actual Cost	Remaining Cost	Total Cost	Initial P	Plan Scenario - Cost Uncertainty and Risk Events (No Mitigation)
itial Plan Scenario - Cost	τ.					in the second se	
		Scenario - Cost Initial Plan					
					\$195,571,640	9/1/2026 -	x • • •
	-	0090 Handover	\$		\$0		
	-	0100 Project Fin			\$0		
	-	0110 Project Sta			\$0 ⁼⁼	451 121 8/1/2026	
						ш. Ю	
						00 00 00 00 00 00 00 00 00 00 00 00 00	
					\$52,000,000	0 7/1/2026 -	10 10 10 10 10 10 10 10 10 10 10 10 10 1
					\$14,000,000	Plan	A
					\$2,710,000		
	4	ial Plan-1.0060 Manufactu	rina S	9 \$47,445,000	\$47.445.000	:E 6/1/2026 -	State State State State
	() () () () () () () () () ()	- Cost - Initial Plan Scenario	- Cost Project		0	6/1/2026 -	
	Risk Events	Settings	Control Accounts / Work Pack	ages Proi	ct Variables		
		Duration Uncertainty			e Assignments	S 5/1/2026 -	
	R.		ost Description	Initial Plan Scenario	Cont Daviant	Plan	
				initial Plan Scenario	· cost Project	- 4/1/2026 -	
	Project	Initial Plan Scenario - C				10 4/1/2026	
	Type	Project	Calendar	Acumen 24/7 w/o H	olidays Calendar 👘		
	Platform	Microsoft® Office Exce	I Spreadsheet Author			3/1/2026 -	03
	Original Project Na	me Initial Plan Scenario - C	ost Date Imported				
	Original File Path		Imported	4			
	Original Cost Path		Cost Status Dat	e			\$200MM \$220MM \$240MM \$260MM \$280M
	Original WAD Path		WAD Import Di	ate		Initial Plan So	cenario - Cost-Initial Plan Scenario - Cost: Cost in Millions (M
Projects	Singifial WAD Path						
	*					Determ	rministic Quadrants 🛛 🗐 loint Confidence Level (JCL) 50% 📜 🔂 Config

Acumen Risk, built for project risk analysis

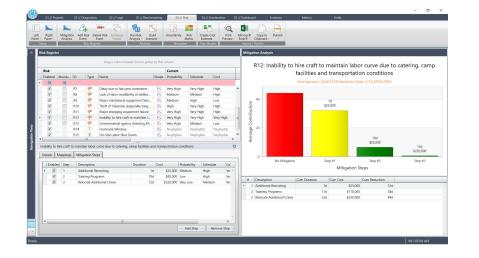
- Supports qualitative risk analysis with uncertainty, risks, mitigations, or any combination so you can compare results
- Acumen Risk easily links schedule risk to cost risk to determine the impact of schedule delays on project cost estimates
- Leverage project risk management to create risk adjusted schedule scenarios to export back to your scheduling tool

Acumen Risk has a full range

of risk reports

- Includes actionable information in easy-tounderstand reports that can be run at any level of the project
- Examples include: Risk Exposure with contingency, Risk Drivers by activities or events, Probabilistic Critical Path reporting, Risk Sensitivity (JCL) and Executive Briefing narrative reports



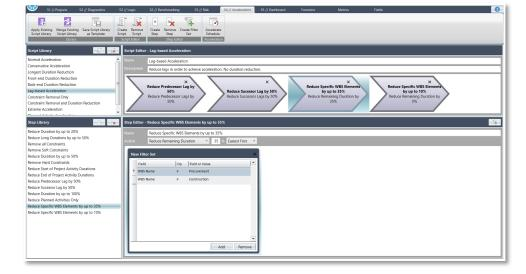


Acumen Risk models mitigation plans

- Mitigations can be simple or include multiple steps in a mitigation plan
- Mitigation analysis looks at each step in the plan and identifies the impact savings by step for better decisions
- Use Risk Drivers to identify which risks to mitigate and mitigation analysis to decide which steps have real impacts

Acumen 360 provides optimization modeling

- Leverage a powerful acceleration engine to generate scenarios and compare results and keep projects moving forward
- Calibrate duration by interactively accelerating activities, groups of activities or the entire project schedule, in real time
- Complete customization, including acceleration rates and compression order



	Rbborn	4 1 1	· An	alysis ^{nu} In	terval Years Pho	Phase	Dates	Interest	All tions Tabs	Int	yzio e	Lopic		* Di	Settings - 1 play Settings	Display	м	ap -	Scorecard Clinity Records	Excel® -		- Patish
Project / Snap	shot					Timeline							_	_	_		Ribbon	Analyze	r i			72
	201	9		2020		202			2022			Script	Accel	erated	Duration Compressi	T Float Compres		loat ressi	Original Completion	Accelerated Completion	Net Recovery	Score
Initial Plan	2019	_	,	apa			-		۴		3350	d Accelera	; (X		95N	86%		2%	1/28/2022	9/28/2021	122 days	1075
Initial Plan Scenario based Accel	Lag-												(hypo	thesis)					9/28/2021			100%
		10						_	~		Accelerated in Project Init				nitial Plan 2019 (21 of 21)				N = 🖓 🖬 🖓 🖬 🖬			
Accelera	ted				[68%]							cluded			Description		WBS Nam	e	Remaining Du	ration Accele	rated Remain	ing Duration
												- 10			Vendor A		Procurem			25		-
												- 11	+		Electrical		Detailed 0			45		
Compres												- 🗉	+		Interfaces		Detailed D			35		3
Fector						_							+		Communicat		Detailed D			5		
2												- 0	+		Initial Long L		Procurem			90		9
T Floa	t						14190					- 11	+		Secondary Li	ong Leads				60		
Compress							(43%)					- 🗉	+		Vendor B		Procurem			15		
													+		Bid reviews		Procurem	ent		30		3
												- 0	+	0430	Phase 1		Domestic			4		
F Floa		(15	86J									- 11	+	0520	Phase 1		Offshore			5		
Factor												- 11	+		Phase 2		Domestic			10		
_									(10)				+		Phase 3		Domestic			5		
												- 81	+	0470	Phase 4		Domestic			15		
Score	-	20	19	_	2020	-	2021	-	20	12	_	- 10	+	0460	Phase 5		Domestic			20		1
														1		_						
Scenario Cor		Cost		isk Inputs	Risk Exp		Earneyd Value		Earned Value W		Emperat	Schedule		Min	rk / Resources		360 🔳	DVA.	A 14 Point	D/M	14 Point w/s	Mathead

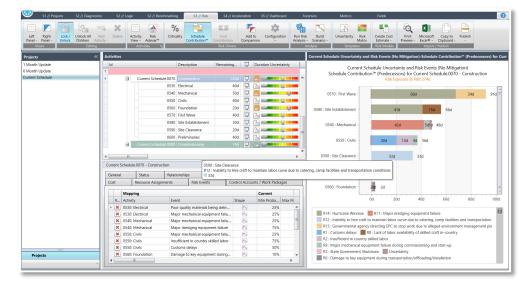
Acumen 360 improves project execution

- Automation makes the task of accelerating a schedule less difficult and time consuming
- Create multiple versions of schedules to weigh different options and choose the best one

Acumen Risk and 360 support

the project lifecycle

- As the project progresses, load the latest update and retain your risk mappings and risk register
- At any time export a risk adjusted and/or accelerated schedule back to your scheduling tool
- The only tool made for schedulers that has analytics, risk, and acceleration in one place



Have a question? Get in touch!

Learn how Deltek Acumen Risk and 360 reduce risk, improve forecast, and generate reliable schedule scenarios to identify acceleration opportunities. Visit Deltek.com/Acumen or contact us today at info@deltek.com and schedule a demonstration.